TEXAS EDUCATION AGENCY 2018 Charter School Performance Framework (CSPF)

BURNHAM WOOD CHARTER SCHOOL DISTRICT 071801

2018 Accountability Procedures: Standard Enrollment: 850

2018 Accountability Rating: A Grades Served: K-12

Number of Campuses: 2

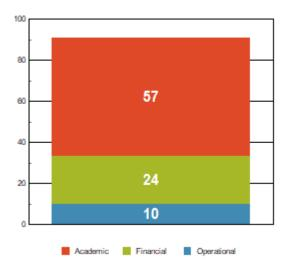
2018 Charter FIRST Rating: A - Superior Start Date: August 12, 1998

2018 Accreditation Status: ACCREDITED Superintendent: Dr. Joe Gonzales

The Charter School Performance Framework report is an overall district-level report that is designed to provide parents, the public, charter operators, and the authorizer with information about each charter school's performance. The CSPF includes three frameworks that measure the academic, financial, and operational performance of a charter school.

Overall Score: 91

Framework	Score	Weight	Weighted Score
Academic	95	60%	57
Financial	94	25%	24
Operational	67	15%	10
TOTAL			91



Meets Expectations

(Total is at or above 60)



The 2018 Charter School Performance Framework Manual describes the 2018 indicators, ratings, performance expectations, data sources, and other helpful information.

Academic Framework

Indicator	Points	Score	Weight	Weighted Score
1a Overall A-F Score	92 out of 100	92	60%	55
1b Academic Achievement (Domain 3 – Closing the Gaps)	100 out of 100	100	20%	20
1c English Proficiency (Domain 3 – Closing the Gaps)	10 out of 10	100	10%	10
1d Campus Status	10 out of 10	100	10%	10
TOTAL				95



Financial Framework

Indic	cator	Points	Score	Weight	Weighted Score
2a (Overall Charter FIRST Score	90 out of 100	90	60%	54
Shor	t-Term Solvency				
2b	Cash on Hand	10 out of 10	100	10%	10
2c	Assets to Liabilities	10 out of 10	100	10%	10
Long	-Term Solvency				
2d	Revenues Equal or Exceed Expenses	10 out of 10	100	10%	10
2e	Debt Service Coverage Ratio	10 out of 10	100	10%	10
	TOTAL				94

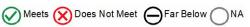


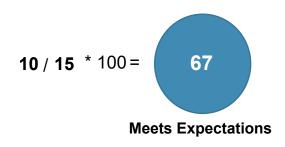
(Total is at or above 60)

Operational Framework

Rating	Indicator
\otimes	3a Teacher Qualifications
\otimes	3b Special Pop Program Requirements
\otimes	3c BE/ESL Program Requirements
\otimes	3d CTE Program Requirements
\otimes	3e Governance Reporting
\otimes	3f Training Requirements
\otimes	3g Criminal Record Reporting Requirements
\otimes	3h PEIMS Reporting
\otimes	3i TREx Usage
\otimes	3j Certificate of Occupancy Requirements
\otimes	3k Administrative Cost Ratio
\otimes	3I Maintenance of 501(c)(3) Status

Rating	Indicator (Cont.)	
\otimes	3m 50% of Students in Tested Grades	
\otimes	3n Child Nutrition Program Eligibility	
\otimes	30 Assessment Material Handling	
TOTAL	Points Earned / Points Evaluated * 100	





(Total is at or above 60)